HOLZMAN MOSS BOTTINO ARCHITECTURE

(Architect of Record)

90 Broad Street, Suite 1803 Telephone 212.465.0808 New York, New York 10004 Facsimile Number 212.465.2226

HARPER PERKINS ARCHITECTS, INC.

(Associate Architect)

4724 Old Jacksboro Highway Telephone 940.767.1421 Wichita Falls, Texas 76302-3599 Facsimile Number 940.397.0273

ADDENDUM NO. 2

To the Drawings and Project Manual dated 19 March 2018

for

MIDWESTERN STATE UNIVERSITY MOFFETT LIBRARY RENOVATION PHASE I



3410 Taft Boulevard Wichita Falls, Texas 76308

Addendum Date: 17 April 2018

NOTICE TO PROPOSERS:

This addendum is hereby made part of the Project Specifications and Drawings dated March 19, 2018.

The Project Specifications and Drawings shall be supplemented or amended as specified herein.

This Addendum contains changes to the requirement of the Project Specifications. Such changes shall be incorporated into the Contract Documents and shall apply to work with the same meaning and force as if they had been included in the original Documents. Whenever this Addendum modifies a portion of a paragraph of the Project Specifications, the remainder of the paragraph affected shall remain in force. Added information is shown as Bold, deleted information is shown as strikethrough.

This Addendum contains changes to the requirement of the Drawings. Such changes shall be incorporated into the Contract Documents and shall apply to work with the same meaning and force as if they had been included in the original Documents. Whenever this Addendum modifies a portion of any drawing, the remainder of the drawing affected shall remain in force. Added, deleted or revised information is shown as "clouded".

The conditions and terms of the basic Contract Documents shall govern work unless otherwise described in this Addendum. Whenever the conditions of work, and the quality or quantity of materials, or workmanship are not fully described in this Addendum, the conditions of work included in the basic Contract Documents for similar items of work shall apply to the work described in this Addendum.

If no similar items of work are included in the basic Contract Document, the best quality of material and workmanship shall apply and all work shall be subject to the written acceptance of the Architect.

I. REVISIONS TO PROJECT MANUAL/SPECIFICATIONS

A. SPECIFICATION SECTION 073213 - CLAY ROOF TILES

Item: Page 073213-4.

Description:

- 1. <u>DELETE</u>: Under Part 2.1(A)(2), the indication to "match existing roof at Bolin Science Building". <u>ADD</u>: the tiles for this Project shall match the existing roofing tiles at Moffett Library.
- 2. <u>ADD</u>: As clarification under Part 2.1(A)(1), *Ludowici Roofing Tiles* are the <u>only</u> acceptable manufacturer of Roofing Tiles for this project as they match the existing tiles used on this Building and the Campus. The colors, blends, and patterns listed may not necessarily match this Building. Contractor shall provide color sample tiles in a Mock-up as defined in Part 1.4(C) on page 073213-1 for review and approval by the Owner and Architect. All new tiles shall be full cut tiles.

B. SPECIFICATION SECTION 221116 - DOMESTIC WATER PIPING

Item: To Part 3.18(E)(2), PIPING SCHEDULE on page 221116-16.

Description:

1. <u>ADD</u>: As clarification, PEX pipe, in accordance with this Section, is <u>not an acceptable</u> product for domestic water piping.

C. SPECIFICATION SECTION 221316 - SANITARY WASTE AND VENT PIPING

Item: To Part 3.2, PIPING APPLICATIONS on page 221316-5.

Description:

1. <u>ADD</u>: As clarification, refer to this Section for allowable Sanitary Sewer piping defined as above ground and below ground.

II. REVISIONS AND CLARIFICATIONS TO DRAWINGS

A. ARCHITECTURAL DRAWINGS - Sheets "I-001", "I-101", "I-102", and "I-103".

Replace the Drawings with the revised Sheets attached in this Addendum. Revisions have been made to the "ROOM FINISH SCHEDULE" and the "FLOORING FINISH PLANS" concerning the provision of temporary carpet flooring in Vestibules leading to Men's and Women's Toilet areas.

B. STRUCTURAL DRAWINGS - Sheets "\$101" ("Steel Joist Notes"), "\$205" ("Partial Roof Framing Plan" - Detail "4/\$205"), and "\$401" (Structural Details "1/\$401", "2/\$401", "3/\$401", and "4/\$401"); and ARCHITECTURAL DRAWINGS - Sheets "A-792" and "A-793" ("Elevator Sections").

It shall be the Contractor's option to provide Structural Steel Tube framing in lieu of the specified Steel Joists for the Roof Framing members at the New Elevator Tower. If this option is chosen, the Contractor shall clearly indicate in their Proposal the use of Steel Tubes in lieu of Steel Joists.

C. MECHANICAL/PLUMBING DRAWINGS (also refer to ADDENDUM #1).

<u>Item</u>: As clarification, refrigerant piping shall be routed in the new walls for the IT Closets/Rooms. The shortest route possible with the pipes concealed is acceptable.

<u>Item</u>: As clarification, the new Condensing Unit will be mounted on the existing roof on 24" long sections of *Ericol Caddy* "Pyramid ST" Equipment mounts. Provide two (2) 24" sections per Condensing Unit.

<u>Item</u>: As clarification, the refrigerant piping for the new Condensing Unit can be brought up through the roof or extended out through the 3rd Floor wall. Whichever routing method is used, the penetration shall be weather-tight and in the case of the roof, shall be in compliance with the existing roof warranty.

<u>Item</u>: <u>DELETE</u> the Submersible Pump "SP-1" as indicated on the "PUMP SCHEDULE" on Sheet "P001". <u>ADD</u>: The Submersible Pump "SP-1" shall be an Oil Sensing submersible pump, *Stancor* "Oil Minder" Elevator System, Model #SE50 with control system and oil sensors.

<u>Item</u>: As clarification, refer to the "FIRST FLOOR PLUMBING" on Sheet "P-101" for the point of discharge of the 2" force main from the Elevator Shaft Sump Pump. (<u>Note</u>: International Plumbing Code Section 301.6, "Prohibited Locations" with "Exception", allowing discharge into the Floor Service Sink as indicated).

<u>Item</u>: As clarification, Air Handlers to be restored are located in Mechanical Rooms as follows: First Floor Mechanical Rooms ("FIRST FLOOR PLAN" on Sheet "M-201") that are located at the intersection of column lines "E1" and "E9"; Second Floor Mechanical Rooms ("SECOND FLOOR PLAN" on Sheet "M-202") that are located at the intersection of column lines "E1" and "E9"; and the Penthouse above the Third Floor that houses two (2) Air Handlers.

<u>Item</u>: As clarification, the Water Hammer Arrestor specified in the "WATER HAMMER ARRESTOR SCHEDULE" on Sheet "P001" aligns with the "WHA" indicated on the "PLUMBING RISER DIAGRAMS" under "DOMESTIC WATER" on Sheet "P-201".

END OF ADDENDUM NO. 2

ROOM FINISH SCHEDULE

PHASE I

PHAS											
Occupancy	Level	NO	ROOM Name	FLC Finish	OOR Base	North	WA East	ALLS South	West	CEILING Finish	Finish Notes
4											I IIIISII IVOLES
1	FIRST FLOOR FIRST		MECHANICAL ELECTRICAL	Existing	Existing	Existing	Existing	Existing	Existing	Exposed	
l 	FLOOR FIRST		CUSTODIAL	Existing	Existing Existing	Existing	Existing	Existing	Existing	Exposed	
	FLOOR FIRST	1RR2	MEN	Existing T1	TB1	Existing PT4/CT3	Existing PT4/CT3	Existing PT4/CT3	Existing PT4/CT3	Exposed ACT1B	SEE SHEET A-731 FOR FINISH DETAILS
1	FLOOR FIRST	108E	STORAGE	BBT1	Existing	PT1	P14/C13	P14/C13	PT1	Existing	EXISTING FLOOR TILE TO BE REMOVED. EXISTING
 	FLOOR FIRST		MECHANICAL	Existing	Existing	Existing	Existing	Existing	Existing	Exposed	WALL TILE TO REMAIN.
 	FLOOR FIRST		MECHANICAL	Existing	Existing	Existing	Existing	Existing	Existing	Exposed	
! 	FLOOR FIRST	1RR1	WOMEN	T1	TB1	PT4/CT3	PT4/CT3	PT4/CT3	PT4/CT3	ACT1B	SEE SHEET A-731 FOR FINISH DETAILS
	FLOOR		CUSTODIAL	Existing	Existing	Existing	Existing	Existing	Existing	Exposed	OLL OFFICE A-7011 ORT INION BETAILS
	FLOOR	108D	ELEVATOR	BBT1	Existing	PT1	PT1	PT1	PT1	Existing	EXISTING FLOOR TILE TO BE REMOVED. EXISTING
	FLOOR FIRST FLOOR		ROOM IT CLOSET	SEE FINISH NOTES	RB1	PT1	PT1	PT1	PT1	Exposed	WALL TILE TO REMAIN. EXISTING CARPET TO BE REMOVED. EXPOSED CONCRETE TO BE PATCHED & REPAIRED AS
	FIRST	1RR3	ADA	T1	TB1	PT4/CT3	PT4/CT3	PT4/CT3	PT4/CT3	ACT1B	NEEDED. SEE SHEET A-731 FOR FINISH DETAILS
	FLOOR FIRST	1RR4	ADA	T1	TB1	PT4/CT3	PT4/CT3	PT4/CT3	PT4/CT3	ACT1B	SEE-SHEET A-731 FOR FINISH DETAILS
	FLØØR V FIRST FLOOR	104	VEST.	CPT2	RB1		PT4	PT4	PT4	ACT1	PROVIDE TEMPORARY CARPET FLOORING FOR PHASE I WORK. SELECTED CARPET TO BE
	FIRST FLOOR	105	VEST.	CPT2	RB1	PT4	PT4		PT4	ACT1	INSTALLED DURING PHASE II WORK PROVIDE TEMPORARY CARPET FLOORING FOR PHASE I WORK. SELECTED CARPET TO BE INSTALLED DURING PHASE II WORK
	FIRST	108A	STOR.	SEE FINISH NOTES	RB1	PT1	PT1	PT1	PT1	Exposed	EXISTING CARPET TO BE REMOVED. EXPOSED CONCRETE TO BE PATCHED & REPAIRED AS NEEDED.
	FIRST FLOOR	1ELEV1	ELEVATOR	LIN1	SEE FINISH NOTES	LAM1	LAM1	LAM1	LAM1	SEE FINISH NOTES	ARCHITECT TO SELECT FROM MANUFACTURER'S STANDARD
	FIRST FLOOR	1COMM2	IT CLOSET	SEE FINISH NOTES	RB1	PT1	PT1	PT1	PT1	Exposed	EXISTING CARPET TO BE REMOVED. EXPOSED CONCRETE TO BE PATCHED & REPAIRED AS NEEDED.
	SECOND FLOOR	2MECH5	MECHANICAL	Existing	Existing	Existing	Existing	Existing	Existing	Exposed	NLLDLD.
	SECOND FLOOR	2RR2	MEN	T1	TB1	PT4/CT3	PT4/CT3	PT4/CT3	PT4/CT3	ACT1B	SEE SHEET A-731 FOR FINISH DETAILS
	SECOND FLOOR	2CUST6	CUSTODIAL	Existing	Existing	Existing	Existing	Existing	Existing	Exposed	
	SECOND FLOOR	2MECH4	MECHANICAL	Existing	Existing	Existing	Existing	Existing	Existing	Exposed	
	SECOND FLOOR	2RR1	WOMEN	T1	TB1	PT4/CT3	PT4/CT3	PT4/CT3	PT4/CT3	ACT1B	SEE SHEET A-731 FOR FINISH DETAILS
	SECOND FLOOR	2CUST5	CUSTODIAL	Existing	Existing	Existing	Existing	Existing	Existing	Exposed	
	SECOND FLOOR	210	STORAGE	BBT1	Existing	PT1	PT1	PT1	PT1	Existing	EXISTING FLOOR TILE TO BE REMOVED. EXISTING WALL TILE TO REMAIN.
	SECOND FLOOR	2COMM1	IT CLOSET	SEE FINISH NOTES	RB1	PT1	PT1	PT1	PT1	Exposed	EXISTING CARPET TO BE REMOVED. EXPOSED CONCRETE TO BE PATCHED & REPAIRED AS NEEDED.
	SECOND FLOOR	212	STOR.	BBT1	Existing	PT1	PT1	PT1	PT1	Existing	EXISTING FLOOR TILE TO BE REMOVED. EXISTING WALL TILE TO REMAIN.
	SECOND FLOOR	207	VEST.	CPT2	RB1	PT4	PT4		PT4	ACT1	PROVIDE TEMPORARY CARPET FLOORING FOR PHASE I WORK. SELECTED CARPET TO BE INSTALLED DURING PHASE II WORK
	SECOND FLOOR	209	VEST.	CPT2	RB1		PT4	PT4	PT4	ACT1	PROVIDE TEMPORARY CARPET FLOORING FOR PHASE I WORK. SELECTED CARPET TO BE INSTALLED DURING PHASE II WORK
	SECOND FLOOR	209	STORAGE	SEE FINISH NOTES	RB1	PT1	PT1 ~	PTI	PI1	Exposed	EXISTING CARPET TO BE REMOVED. EXPOSED CONCRETE TO BE PATCHED & REPAIRED AS NEEDED.
	SECOND FLOOR	2MECH7	MECHANICAL	Existing	Existing	Existing	Existing	Existing	Existing	Exposed	
	SECOND FLOOR	2COMM2	IT CLOSET	SEE FINISH NOTES	RB1	PT1	PT1	PT1	PT1	Exposed	EXISTING CARPET TO BE REMOVED. EXPOSED CONCRETE TO BE PATCHED & REPAIRED AS NEEDED.
	THIRD FLOOR	3МЕСН9	MECHANICAL	Existing	Existing	Existing	Existing	Existing	Existing	Exposed	
	THIRD FLOOR	3МЕСН8	MECHANICAL	Existing	Existing	Existing	Existing	Existing	Existing	Exposed	
	THIRD FLOOR	3RR2	MEN	T1	TB1	PT4/CT3	PT4/CT3	PT4/CT3	PT4/CT3	ACT1B	SEE SHEET A-731 FOR FINISH DETAILS
	THIRD FLOOR	3CUST6	CUSTODIAL	Existing	Existing	Existing	Existing	Existing	Existing	Exposed	
	THIRD FLOOR	3RR1	WOMEN	T1	TB1	PT4/CT3	PT4/CT3	PT4/CT3	PT4/CT3	ACT1B	SEE SHEET A-731 FOR FINISH DETAILS
	THIRD FLOOR	3CUST1	CUSTODIAL	Existing	Existing	Existing	Existing	Existing	Existing	Exposed	
	THIRD FLOOR	303A	STORAGE	BBT1	Existing	PT1	PT1	PT1	PT1	Existing	EXISTING FLOOR TILE TO BE REMOVED.
	THIRD FLOOR	311A	STORAGE	BBT1	Existing	PT1	PT1	PT1	PT1	Existing	EXISTING FLOOR TILE TO BE REMOVED. EXISTING WALL TILE TO REMAIN.
	THIRD FLOOR	3COMM1	IT CLOSET	SEE FINISH NOTES	RB1	PT1	PT1	PT1	PT1	Exposed	EXISTING CARPET TO BE REMOVED. EXPOSED CONCRETE TO BE PATCHED & REPAIRED AS
	THIRD FLOOR	347	VEST.	CPT2	RB1		PT4	SEE FINISH PLANS	PT4	ACT1	PROVIDE TEMPORARY CARPET FLOORING FOR PHASE I WORK. SELECTED CARPET TO BE
1	THIRD FLOOR	307H	VEST.	CPT2	RB1	PT4	PT4		PT4	ACT1	INSTALLED DURING PHASE II WORK PROVIDE TEMPORARY CARPET FLOORING FOR PHASE I WORK. SELECTED CARPET TO BE INSTALLED DURING PHASE II WORK

HOLZMAN MOSS BOTTINO ARCHITECTURE

ARCHITECT OF RECORD:
HOLZMAN MOSS BOTTINO
ARCHITECTURE
90 BROAD STREET, SUITE 1803
NEW YORK, NEW YORK 10004
T: 212-465-0808
WWW.HOLZMANMOSSBOTTINO.COM

ASSOCIATE ARCHITECT

HARPER PERKINS ARCHITECTS

4724 OLD JACKSBORO HWY.
WICHITA FALLS, TX, 76302
T: 940-767-1421

MEP ENGINEER:

SUMMIT CONSULTANTS

1300 SUMMIT AVE, SUITE 500
FORT WORTH, TX, 76102
T: 214-420-9111

STRUCTURAL ENGINEER:

RTP STRUCTURAL

107 N. GOLIAD STREET, SUITE 204


ROCKWALL, TX, 75087
T: 214-293-2503

IT / AV CONSULTANT:

SUMMIT CONSULTANTS

1300 SUMMIT AVE, SUITE 500
FORT WORTH, TX, 76102
T: 214-420-9111



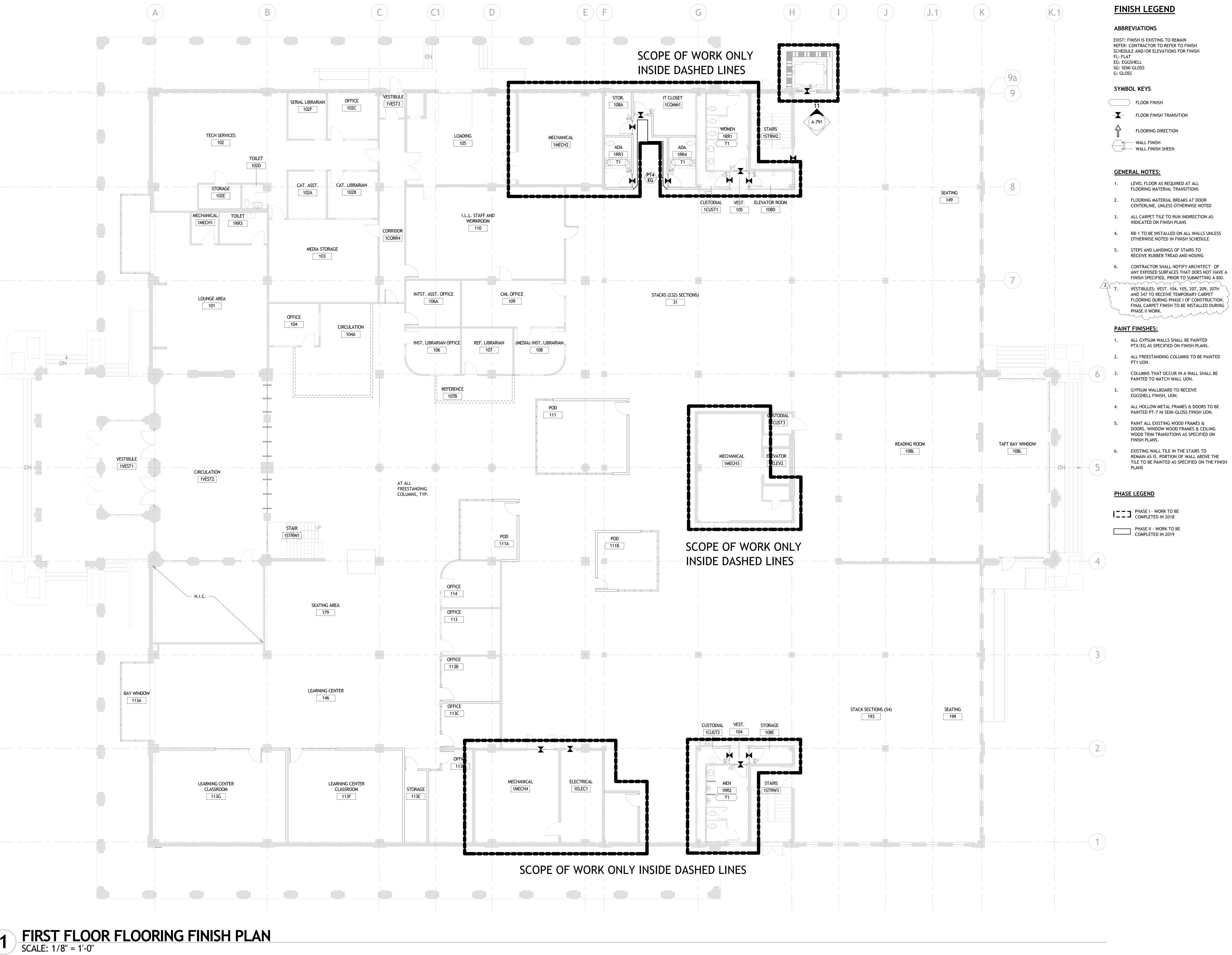


ISSUE DATE:	03.19.2016				
REVISION	DESCRIPTION		DATE		
2	ADDENDUM 2	04.17.18			

HMBA PROJECT NUMBER: 06113.00

FINISH & MATERIAL SCHEDULE, NOTES & DETAILS

I-001



HOLZMAN MOSS BOTTINO ARCHITECTURE

ARCHITECT OF RECORD:
HOLZMAN MOSS BOTTINO ARCHITECTURE
90 BROAD STREET, SUITE 1803 NEW YORK, NEW YORK 10004 T: 212-465-0808 WWW.HOLZMANMOSSBOTTINO.COM

ASSOCIATE ARCHITECT HARPER PERKINS ARCHITECTS 4724 OLD JACKSBORO HWY. WICHITA FALLS, TX, 76302 T: 940-767-1421

MEP ENGINEER: SUMMIT CONSULTANTS 1300 SUMMIT AVE, SUITE 500 FORT WORTH, TX, 76102 T: 214-420-9111

STRUCTURAL ENGINEER:
RTP STRUCTURAL 107 N. GOLIAD STREET, SUITE 204 ROCKWALL, TX , 75087 T: 214-293-2503

SUMMIT CONSULTANTS 1300 SUMMIT AVE, SUITE 500 FORT WORTH, TX, 76102



100% CD SUBMISSION PHASE I

REVISION DESCRIPTION DATE 2 ADDENDUM 2 04.17.18

FIRST FLOOR **FINISH PLAN**

FINISH LEGEND

REFER: CONTRACTOR TO REFER TO FINISH SCHEDULE AND/OR ELEVATIONS FOR FINISH

FLOORING DIRECTION

✓ ₩ALL FINISH

LEVEL FLOOR AS REQUIRED AT ALL FLOORING MATERIAL TRANSITIONS

2. FLOORING MATERIAL BREAKS AT DOOR CENTERLINE, UNLESS OTHERWISE NOTED

INDICATED ON FINISH PLANS

4. RB-1 TO BE INSTALLED ON ALL WALLS UNLESS OTHERWISE NOTED IN FINISH SCHEDULE

RECEIVE RUBBER TREAD AND NOSING

6. CONTRACTOR SHALL NOTIFY ARCHITECT OF ANY EXPOSED SURFACES THAT DOES NOT HAVE A FINISH SPECIFIED, PRIOR TO SUBMITTING A BID.

VESTIBULES; VEST. 104, 105, 207, 209, 307H AND 347 TO RECEIVE TEMPORARY CARPET FLOORING DURING PHASE I OF CONSTRUCTION. FINAL CARPET FINISH TO BE INSTALLED DURING PHASE II WORK. THE II HORN.

 ALL GYPSUM WALLS SHALL BE PAINTED PTX/EG AS SPECIFIED ON FINISH PLANS.

ALL FREESTANDING COLUMNS TO BE PAINTED

COLUMNS THAT OCCUR IN A WALL SHALL BE PAINTED TO MATCH WALL UON.

GYPSUM WALLBOARD TO RECEIVE

4. ALL HOLLOW METAL FRAMES & DOORS TO BE PAINTED PT-7 IN SEMI-GLOSS FINISH UON.

PAINT ALL EXISTING WOOD FRAMES & DOORS, WINDOW WOOD FRAMES & CEILING WOOD TRIM TRANSITIONS AS SPECIFIED ON

EXISTING WALL TILE IN THE STAIRS TO REMAIN AS IS. PORTION OF WALL ABOVE THE TILE TO BE PAINTED AS SPECIFIED ON THE FINISH

PHASE I - WORK TO BE COMPLETED IN 2018

HOLZMAN MOSS BOTTINO ARCHITECTURE

ARCHITECT OF RECORD:
HOLZMAN MOSS BOTTINO

HARPER PERKINS ARCHITECTS

ARCHITECTURE

ASSOCIATE ARCHITECT

WICHITA FALLS, TX, 76302

1300 SUMMIT AVE, SUITE 500 FORT WORTH, TX, 76102

STRUCTURAL ENGINEER:
RTP STRUCTURAL

107 N. GOLIAD STREET, SUITE 204 ROCKWALL, TX , 75087 T: 214-293-2503

1300 SUMMIT AVE, SUITE 500 FORT WORTH, TX, 76102

SUMMIT CONSULTANTS

SUMMIT CONSULTANTS


MEP ENGINEER:

90 BROAD STREET, SUITE 1803

NEW YORK, NEW YORK 10004

T: 212-465-0808 WWW.HOLZMANMOSSBOTTINO.COM





100% CD SUBMISSION PHASE I

REVISION DESCRIPTION DATE 2 ADDENDUM 2 04.17.18

SECOND FLOOR FINISH PLAN

FINISH LEGEND

REFER: CONTRACTOR TO REFER TO FINISH SCHEDULE AND/OR ELEVATIONS FOR FINISH

FLOORING DIRECTION

LEVEL FLOOR AS REQUIRED AT ALL FLOORING MATERIAL TRANSITIONS

2. FLOORING MATERIAL BREAKS AT DOOR CENTERLINE, UNLESS OTHERWISE NOTED

3. ALL CARPET TILE TO RUN INDIRECTION AS INDICATED ON FINISH PLANS

4. RB-1 TO BE INSTALLED ON ALL WALLS UNLESS OTHERWISE NOTED IN FINISH SCHEDULE

CONTRACTOR SHALL NOTIFY ARCHITECT OF ANY EXPOSED SURFACES THAT DOES NOT HAVE A FINISH SPECIFIED, PRIOR TO SUBMITTING A BID.

VESTIBULES; VEST. 104, 105, 207, 209, 307H AND 347 TO RECEIVE TEMPORARY CARPET FLOORING DURING PHASE I OF CONSTRUCTION. FINAL CARPET FINISH TO BE INSTALLED DURING THE II WORK. PHASE II WORK.

ALL GYPSUM WALLS SHALL BE PAINTED PTX/EG AS SPECIFIED ON FINISH PLANS.

ALL FREESTANDING COLUMNS TO BE PAINTED

COLUMNS THAT OCCUR IN A WALL SHALL BE PAINTED TO MATCH WALL UON.

EGGSHELL FINISH, UON.

4. ALL HOLLOW METAL FRAMES & DOORS TO BE PAINTED PT-7 IN SEMI-GLOSS FINISH UON.

PAINT ALL EXISTING WOOD FRAMES & DOORS, WINDOW WOOD FRAMES & CEILING WOOD TRIM TRANSITIONS AS SPECIFIED ON FINISH PLANS.

EXISTING WALL TILE IN THE STAIRS TO REMAIN AS IS. PORTION OF WALL ABOVE THE TILE TO BE PAINTED AS SPECIFIED ON THE FINISH

PHASE I - WORK TO BE COMPLETED IN 2018

ARCHITECT OF RECORD:
HOLZMAN MOSS BOTTINO ARCHITECTURE 90 BROAD STREET, SUITE 1803 NEW YORK, NEW YORK 10004 T: 212-465-0808 WWW.HOLZMANMOSSBOTTINO.COM

SUMMIT CONSULTANTS

ASSOCIATE ARCHITECT

4724 OLD JACKSBORO HWY. WICHITA FALLS, TX, 76302 T: 940-767-1421

1300 SUMMIT AVE, SUITE 500 FORT WORTH, TX, 76102

STRUCTURAL ENGINEER:
RTP STRUCTURAL

107 N. GOLIAD STREET, SUITE 204 ROCKWALL, TX , 75087 T: 214-293-2503

FORT WORTH, TX, 76102

T: 214-420-9111

IT / AV CONSULTANT:
SUMMIT CONSULTANTS
1300 SUMMIT AVE, SUITE 500

MEP ENGINEER:

T: 214-420-9111

HARPER PERKINS ARCHITECTS

HOLZMAN MOSS BOTTINO ARCHITECTURE

100% CD SUBMISSION

REVISION DESCRIPTION DATE

2 ADDENDUM 2 04.17.18

THIRD FLOOR

FINISH PLAN

PHASE I